

# **SKS12C THRU SKS16C**

### **1A Surface Mount Schottky Barrier Rectifiers**

### ■ Features

- Low profile surface mounted application in order to optimize board space.
- Low power loss, high efficiency.
- High current capability, low forward voltage drop.
- Ultra high-speed switching.
- Silicon epitaxial planar chip, metal silicon junction.
- Suffix "G" indicates Halogen-free part, ex.SKS12CG.
- Lead-free parts meet environmental standards of MIL-STD-19500/228

### ■ Mechanical data

• Epoxy:UL94-V0 rated flame retardant

· Case: Molded plastic, DO-214AB / SMC

• Terminals : Solder plated, solderable per

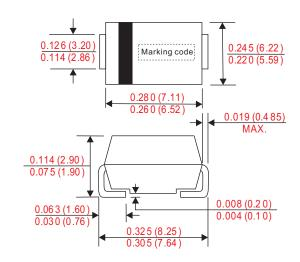
MIL-STD-750, Method 2026

• Polarity : Indicated by cathode band

• Weight: 0.007 ounce, 0.226 gram

#### ■ Outline

SMC(DO-214AB)



Dimensions in inches and (millimeters)

### ■ Maximum ratings and electrical characteristics

Rating at  $25^{\circ}$ C ambient temperature unless otherwise specified. Single phase, half wave, 60Hz, resistive or inductive load. For capacitive load, derate current by 20%.

Parameter	Conditions	Symbol	MIN.	TYP.	MAX.	UNIT
Forward rectified current	See Fig.1	Io			1.0	Α
Forward surge current	8.3ms single half sine-wave superimposed on rate load (JEDEC method)	I <sub>FSM</sub>			50	А
_	$V_R = V_{RRM} T_A = 25^{\circ}C$				0.5	
Reverse current	$V_R = V_{RRM} T_A = 100^{\circ}C$	I <sub>R</sub>			20	mA
Diode junction capacitance	f=1MHz and applied 4V DC reverse voltage	C <sub>J</sub>		120		pF
Thermal resistance	Junction to ambient	R <sub>eJA</sub>		88		°C/W
Storage temperature		T <sub>STG</sub>	-55		+150	°C

Symbol	Marking code	Max. repetitive peak reverse voltage V <sub>RRM</sub> (V)	Max. RMS voltage V <sub>RMS</sub> (V)	Max. DC blocking voltage $V_{_{\mathbb{R}}}(V)$	Max. forward voltage @1A, $T_A = 25^{\circ}C$ $V_F(V)$	Operating temperature T <sub>J</sub> (°C)
SKS12C	KS12	20	14	20	0.35	
SKS14C	KS14	40	28	40	0.40	-55 ~ +150
SKS16C	KS16	60	42	60	0.50	

Document ID : DS-12K23 Issued Date : 2010/05/05 Revised Date : 2012/05/31

Revision: C1



# **SKS12C THRU SKS16C**

### **1A Surface Mount Schottky Barrier Rectifiers**



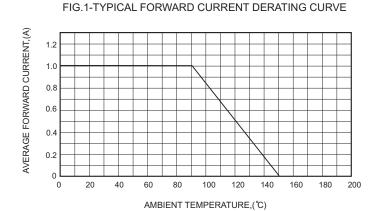


FIG.3-MAXIMUM NON-REPETITIVE FORWARD SURGE CURRENT

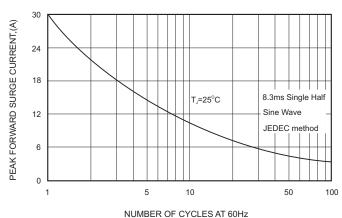


FIG.4-TYPICAL JUNCTION CAPACITANCE

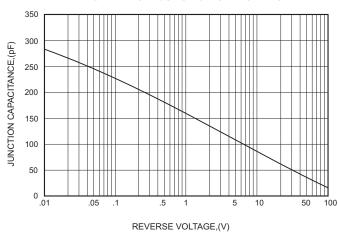


FIG.2-TYPICAL FORWARD

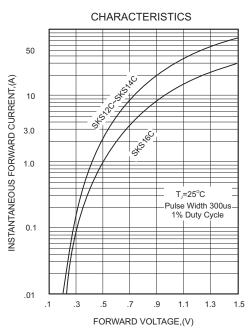
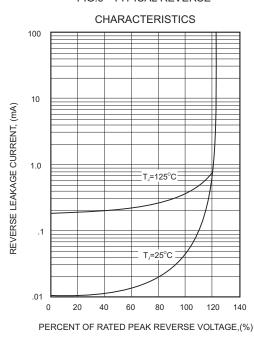


FIG.5 - TYPICAL REVERSE



Document ID : DS-12K23 Issued Date : 2010/05/05 Revised Date : 2012/05/31

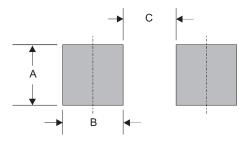
Revision: C1



## SKS12C THRU SKS16C

### 1A Surface Mount Schottky Barrier Rectifiers

### ■ SMC foot print



А	В	С	
0.132 (3.30)	0.098 (2.50)	0.176 (4.40)	

Dimensions in inches and (millimeters)

- CITC reserves the right to make changes to this document and its products and specifications at any time without notice.
- Customers should obtain and confirm the latest product information and specifications before final design, purchase or use.
- CITC makes no warranty, representation or guarantee regarding the suitability of its products for any particular purpose, nor does CITC assume any liability for application assistance or customer product design.
- CITC does not warrant or accept any liability with products which are purchased or used for any unintended or unauthorized application.
- No license is granted by implication or otherwise under any intellectual property rights of CITC.
- CITC products are not authorized for use as critical components in life support devices or systems without express written approval of CITC.

http://www.citcorp.com.tw/

Tel:886-3-5600628

Fax:886-3-5600636

Add:Rm. 3, 2F., No.32, Taiyuan St., Zhubei City, Hsinchu County 302, Taiwan (R.O.C.)

Document ID : DS-12K23 Issued Date : 2010/05/05 Revised Date : 2012/05/31

Revision: C1